



Portfolio Managers' View

As at 16 February 2021

**Fund Management Department** 

# Malaysia

- 1. The KLCI closed at 1,606 @ 16.02.21, down -3.8% M-o-M. Last week, Industrial Metal & Mining (+4.9%) and Banks (+3.3%) were the best performing sectors. Meanwhile, Healthcare (-5.9%) and REITs (-1.7%) were the worst performing sectors. Year-to-date @ 05.02.2020, the KLCI has declined by -1.7%.
- 2. Investor interest is likely to vacillate between growth stocks and cyclical/recovery plays. We maintain our positive view on semiconductor stocks as we believe forecast earnings for the Malaysian semiconductor companies are conservative and will be revised up after the 4Q (Dec-20) reporting season. Industry reports suggest that end-demand continues to be robust across nearly every segment of the semiconductor market (autos, industrial, cloud computing/networks/storage, PCs, smartphones and gaming) while supply dynamics remains tight. Semiconductor companies are enjoying pricing power and are believed to be shipping *below* the current demand levels. It may take several quarters for supply to catch up with demand and even longer for inventories to be replenished to their normal levels. These positive trends indicate that the current super-cycle is far from its peak and we continue to see upside for the semiconductor share prices from here.

### -continued

- 3. Malaysia 4Q20 growth contracted by -3.4% YoY. The full year GDP growth contracted by -5.6% in 2020 vs +4.3% in 2019. This was the worst annual decline since the Asian Financial Crisis when GDP growth contracted by -7.4% in 1998. The re-implementation of MCO 2.0 in 1Q21 is expected to be less severe than MCO 1.0 <sub>7</sub> as most of the critical industries such as manufacturing, construction, services, trading, farming and commodities are able to operate. Daily economic losses under MCO2 is estimated at RM 0.75 bil per day (vs RM 0.2 bil under CMCO and RM 2.4 bil under MCO1 in 2020). Every fortnight of MCO2 will reduce full year GDP by RM 10 bil or 0.7% points (source: CGS-CIMB). We would not discount a further lowering of OPR currently at 1.75%. Economists expect Bank Negara Malaysia (BNM) to downgrade its GDP forecast of 6.5%-7.5% growth in 2021.
- 4. Consensus 2021 market eps estimate has risen from RM 88.8 in Dec-20 to RM 116.4 currently. This was due to earnings upgrades for companies such as Supermax, Genting, Hartalega, Sime Darby Plantation and KL Kepong. In 2021, the forecast EPS integer is inflated by the strong earnings of the glove makers (due to high selling prices and exceptionally strong demand conditions).

## -continued

The EPS integer for 2022 is forecast to decline by -3.7% YoY to RM 112.1. At 1,606 @ 16.02.21, the market is trading at a PER of 13.8x for CY21 respectively. The market's valuation for 2021 is below its 12M mean PER of  $^{\sim}$ 16x. Separately, Malaysia is trading at a 26% discount to Asia ex-Japan's 2020 PE multiple (see Exhibit 2). This is the steepest discount in the last 5 years.

Exhibit 1: FBMKLCI Consensus Earnings Per Share (EPS)

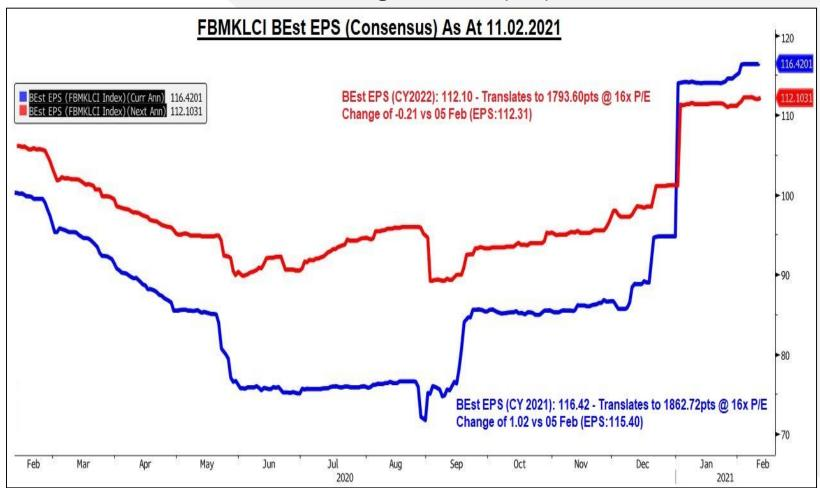


Exhibit 2: MALAYSIA P/E vs ASIA EX-JAPAN P/E vs ASEAN P/E

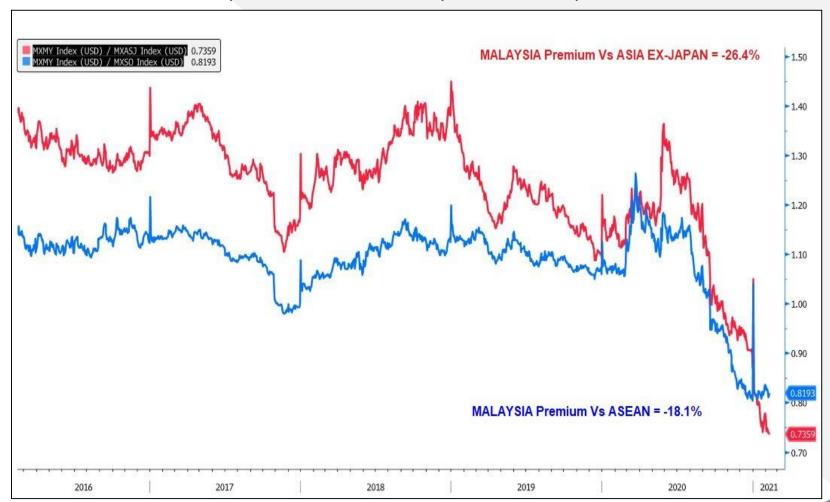


Exhibit 3: Sector performances (Week-on-Week)

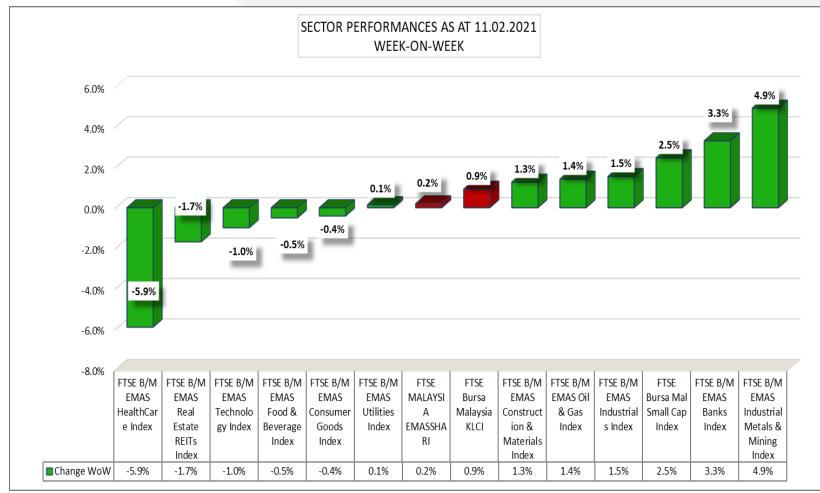


Exhibit 4: Sector performances (Year-to-Date)

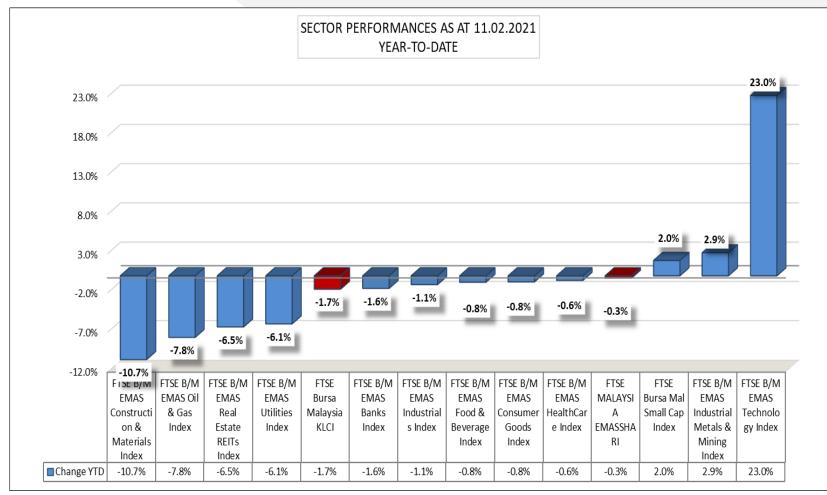
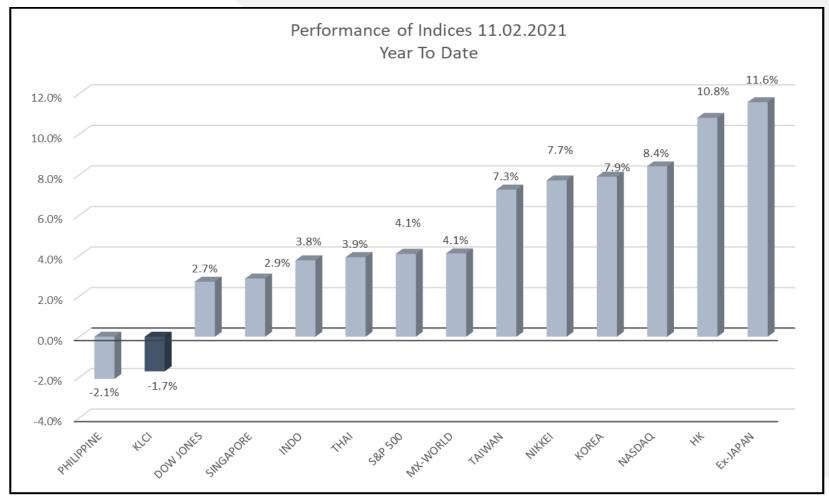


Exhibit 5: Performance of Indices Year to Date



# Regional

- In a controversial speech in 1984, former Prime Minister and founding father of Singapore Lee Kuan Yew made the case that the one man-one vote system is a very difficult form of government, when people vote for change for change's sake leading to erratic results. This is how the 'greatest democracy' elected Donald Trump as President. This is also how we got Senate Republican Leader and Kentucky Senator Mitchell McConnell Jr, who last week launched a scorching speech assailing Donald Trump as 'practically and morally responsible' for the attack on the Capitol and yet voted to acquit the former President on the impeachment charge.
- 2. 14th March 2021 is the date when the latest US emergency unemployment benefits expire. The range of expectations for the passing of Joe Biden's Covid-19 relief fiscal support program is wide at US\$1 trillion to US\$1.9 trillion. We are optimistic that the final agreement will be closer to the upper-end than the lower-end. We have also been of the view that this will not be the last of support, with infrastructure stimulus touted as the next push. There are two schools of thought; either further stimulus has to be supported through higher US Government indebtedness or through the taxation of corporates and the wealthy. Either of which cannot be positive for the US Dollar. But positive for emerging markets and currencies.

#### -continued

3. Therefore, it is also no coincidence that Bank Indonesia Governor Perry Warjiyo in an address to lawmakers for House of Representatives Commission overseeing Finance commented on the importance to continue to pursue lower interest rate and loose liquidity condition policies until inflation materialises. For Indonesia, a country that historically faced capital deficiency and outflows leading to Rupiah weakness, this is a bold confident statement.

### Disclaimer

This document is prepared for general circulation and for information purposes only and under no circumstances should it be considered or intended as an offer to sell or a solicitation of an offer to buy the securities referred to herein. Investors should note that values of such securities, if any, may fluctuate and that each security's price or value may rise or fall. Opinions or recommendations contained herein are in form of technical ratings and fundamental ratings. Fundamental ratings include various financial data from the income statement, balance sheet, and cash flow statement items such as sales, profit, all important ratios, cash flows, working capital, cash conversion cycle and etc. over the past quarters and years. Technical ratings may differ from fundamental ratings as technical valuations apply different methodologies and are purely based on price and volume-related information extracted from the relevant jurisdiction's stock exchange in the equity analysis. Accordingly, investors' returns may be less than the original sum invested. Past performance is not indicative of future performance. This document is not intended to provide personal investment advice and does not take into account the specific investment objectives, the financial situation and the particular needs of persons who may receive or read this document. Investors should therefore seek financial, legal and other advice regarding the appropriateness of investing in any securities or the investment strategies discussed or recommended in this document. The information contained herein has been obtained from sources believed to be reliable but such sources have not been independently verified by Apex Investment Services Berhad ("AISB") and consequently no representation is made as to the accuracy or completeness of this document by AISB and it should not be relied upon as such. Accordingly, AISB and its officers, directors, associates, connected parties and/or employees (collectively, "Representatives") shall not be liable for any direct, indirect or consequential losses or damages that may arise from the use or reliance of this document. Any information, opinions or recommendations contained herein are subject to change at any time, without prior notice. This document may contain forward-looking statements which are often but not always identified by the use of words such as "anticipate", "believe", "estimate", "intend", "plan", "expect", "forecast", "predict" and "project" and statements that an event or result "may", "will", "can", "should", "could " or "might" occur or be achieved and other similar expressions. Such forward-looking statements are based on assumptions made and information currently available to us and are subject to certain risks and uncertainties that could cause the actual results to differ materially from those expressed in any forward-looking statements. Readers are cautioned not to place undue relevance on these forwardlooking statements. AISB expressly disclaims any obligation to update or revise any such forward-looking statements to reflect new information, events or circumstances after the date of this publication or to reflect the occurrence of unanticipated events. AISB and its officers, directors and employees, including persons involved in the preparation or issuance of this document, may, to the extent permitted by law, from time to time participate or invest in financing transactions with the issuer(s) of the securities mentioned in this document, perform services for or solicit business from such issuers, and/or have a position or holding, or other material interest or effect transactions, in such securities or options thereon, or other investments related thereto. In addition, it may make markets in the securities mentioned in the material presented in this document. One or more directors, officers and/or employees of AISB may be a director of the issuers of the securities mentioned in this document to the extent permitted by law. This document is prepared for the use of AISB clients, consultants or Representatives and may not be reproduced, altered in any way, transmitted to, copied or distributed to any other party in whole or in part in any form or manner without the prior express written consent of AISB. AISB and its Representatives accepts no liability whatsoever for the actions of third parties in this respect. This document is not directed to or intended for distribution to or use by any person or entity who is a citizen or resident of or located in any locality, state, country or other jurisdiction where such distribution, publication, availability or use would be contrary to law or regulation. This document is for distribution only under such circumstances as may be permitted by applicable law. The securities described herein may not be eligible for sale in all jurisdictions or to certain categories of investors. Without prejudice to the foregoing, the reader is to note that additional disclaimers, warnings or qualifications may apply based on geographical location of the person or entity receiving this document.

This document has not been reviewed by the Securities Commission Malaysia ("SC"), Federation of Investment Managers Malaysia ("FIMM") and Employees Provident Fund ("EPF"). The SC, FIMM and EPF are not liable for this document and are not in any way associated with this document. The SC, FIMM and EPF are not responsible for the contents herein and do not make any representation on the accuracy or completeness of this document, either in whole or in part.