



Portfolio Manager's View

09 March 2021

Fund Management Department

Regional

- 1. There is a tussle between state and markets. The elephant in the room is INFLATION. New US Treasury Secretary Janet Yellen spoke this week of the market concern of big inflation arising out of the US \$1.9 trillion Covid-19 support package. In her own words, "I really don't think that's going to happen". Her tag-team partner US Fed Chair Jerome Powell and the Fed team agree.
- 2. Most of us have lived the post Paul Volcker era of benign inflation or structural disinflation. Is the recent rise in bond yields a mere expectation of economic recovery and normalisation? Or this carries the more sinister risk of inflation run-away that Central Banks have failed to see and eventually find difficult to control?

-continued

- 3. Fiscal backstop has not been a great part of modern economic development, the exception being emerging countries in dire need to upgrade their economic conditions. One need to just look at the deplorable state of infrastructure in the US as evidence. US Fed Chair Jerome Powell took great lengths to argue for fiscal heavy lifting in tandem with supportive monetary policy to help tide through the real economy. For it is fiscal policy that has the more direct effect of instilling confidence to the consuming and spending public. In theory, this should reverse the declining velocity of money and consequently inflation. How far are we from a potential rethinking of the changing landscape and how significant is this change? Are there mitigating factors, such as the structural deflationary internet?
- 4. Meanwhile, it may still be the case of making hay while the sun shines. In recent history, markets have peaked only when the US Fed raised short-term rates and the yield curve flattened, not when the yield curve is steepening. However, it may be increasingly clear that sectoral calls may be more meaningful, as the rotation trade into cyclicals and value take on further hold with a successful exit from the Covid-19 pandemic.

Malaysia

- 1. The KLCI closed at 1,625 @ 09.03.21, an increase of +0.4% M-o-M. Last week, Banks (+3.5%) and Utilities (+1.9%) were the best performing sectors. Meanwhile, Technology (-4.5%) and Industrial Metal (-2.1) were the worst performing sectors. Year-to-date @ 05.03.2021, the KLCI has declined by -1.7%.
- 2. This month both NASDAQ and the Philadelphia Semiconductor Index (SOX) took a sharp tumble. This comes after the US10Y bonds rose from 1.06% to 1.52% during the month- a 12-month 1 YR high of (Exhibit 1). Technology stocks are sensitive to rising yields as their future cashflows will discount at a higher rate as bond yields rise. Also, higher 10Y bond yields imply a more robust economic outlook ahead which supports the case for cyclicals. The negative sentiment on NASDAQ and SOX caused the Technology Index on Bursa to fall by 6.8% MoM as investors took profit to fund their rotation into cyclical recovery plays. Notwithstanding, we maintain our positive view on technology stocks as we believe the outlook remains for the next 1-2 quarters at least.

-continued

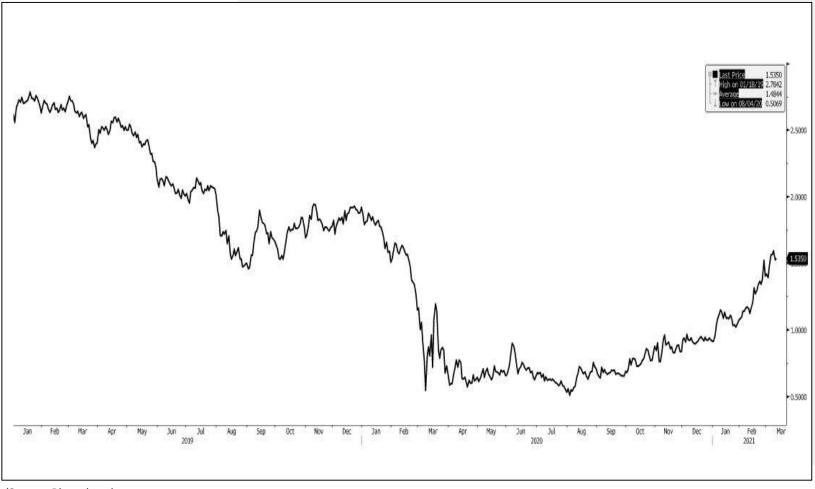
- 3. It is also worth highlighting the differences between the tech sector correction and the sell-down of the glove-makers. Firstly, we expect the demand upswing for semiconductors to last for several more quarters due to demand outstripping supply, recovery in autos, capex by data-centers, rising chip consumption in electronic devices, 5G, work and lifestyle trends (in the coming years). The massive surge in glove share prices was attributable to the price and volume effects arising from the Covid-19 pandemic. Secondly, it is hard for new entrants to come into the technology space due to stringent customer qualification criteria's and technological complexity. In contrast, the barriers to entry for glove makers are relatively low. Thirdly, the level of exuberance in the technology sector did not reach the level of euphoria enjoyed by the glove companies which saw aggressive buying from both retailers and institutions. While we have taken some profit recently, we continue to Overweight the sector across our portfolios.
- 4. Exhibit 2 highlights the technology stocks year-to-date performance. In our view, the technology stocks which performed best were (i) companies which delivered above expectation results (eg. OSAT players like Inari, MPI and Unisem, (ii) affordable penny stocks which suit retailers (eg. small cap equipment players such as QES & Visdynamics) and/or (iii) companies which

-continued

provide exposure to the long-term demand shift to Electric Vehicles (eg. D&O and Greatech). The top 10 underperformers were technology stocks which reported in-line to below consensus. Going forward, we like: (i) Dufu Technology which is benefiting from a re-acceleration of data-center capex in 2021) and (ii) equipment players like Mi Technovation & Pentamaster (the upswing in OSAT capex will translate to strong demand for semiconductor equipment).

5. Consensus 2021 market eps estimate has risen from RM 88.8 in Dec-20 to RM 116.9 currently. This was due to earnings upgrades for companies such as Genting, Press Metal, CIMB and Genting Malaysia. In 2021, the forecast EPS integer is flattered by the strong earnings of the glove makers (due to high selling prices and exceptionally strong demand). The EPS integer for 2022 is forecast to decline by -2.4% YoY to RM 114.1. At 1,625 @ 09.03.21, the market is trading at a PER of 13.9x for CY21 respectively. The market's valuation for 2021 is below its 12M mean PER of ~16x. Separately, Malaysia is trading at a 21% discount to Asia ex-Japan's 2021 PER of 17.6x (see Exhibit 4). This is the steepest discount in the last 5 years.

Exhibit 1 : US Govt 10 year yield Curve



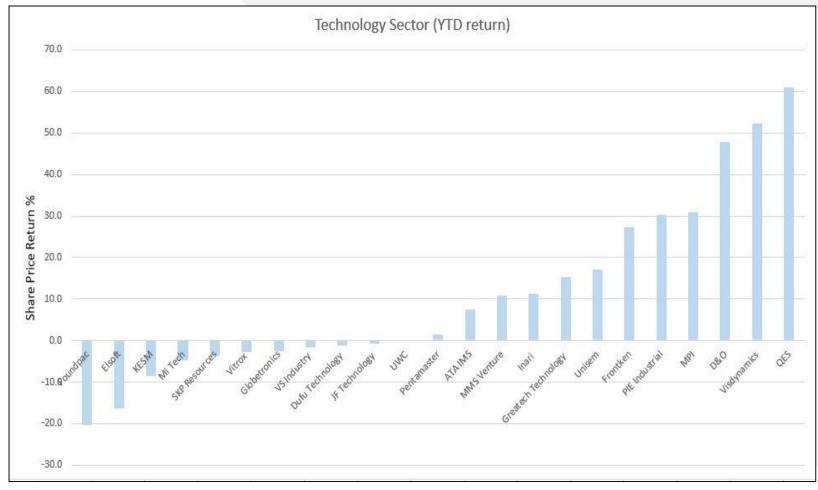
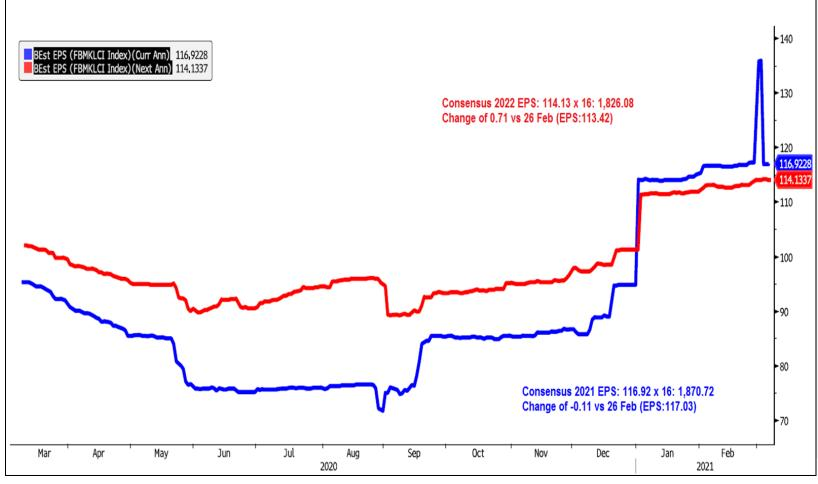


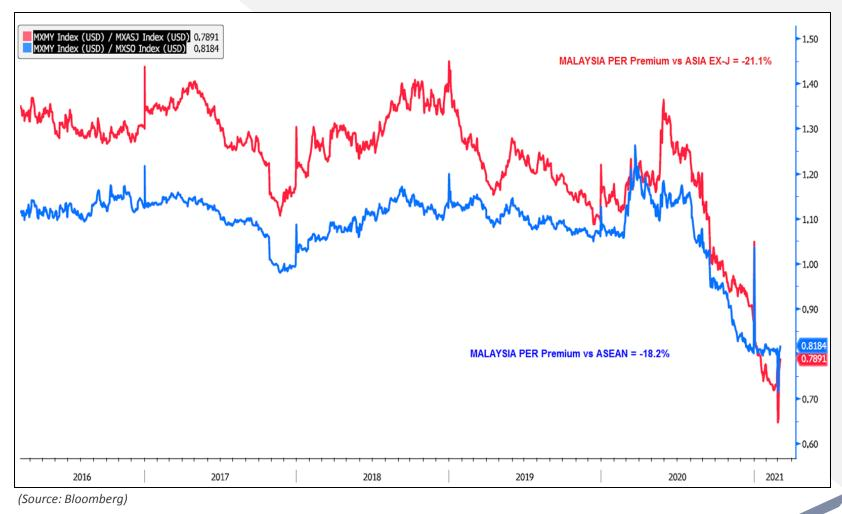
Exhibit 2: Malaysia's Technology Sectors Performance

Exhibit 3: FBMKLCI Consensus Earnings Per Share (EPS) @ 05.03.21



(Source: Bloomberg)

Exhibit 4: MALAYSIA P/E is at a discount to the region @ 05.03.21



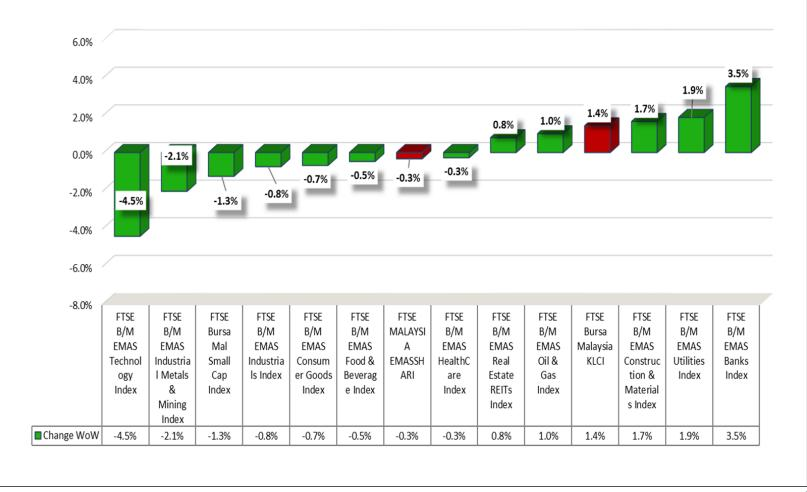
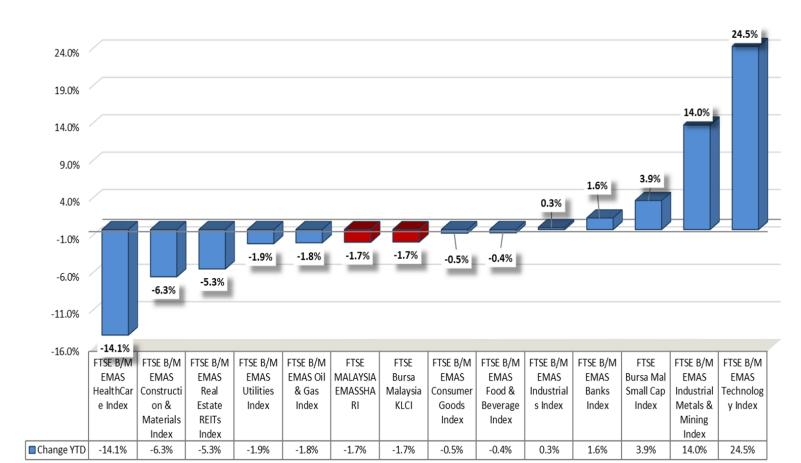


Exhibit 5: Sector Performance (Week-on-Week) @ 05.03.21

Exhibit 6 : Sector Performance (Year-to-Date) @ 05.03.21



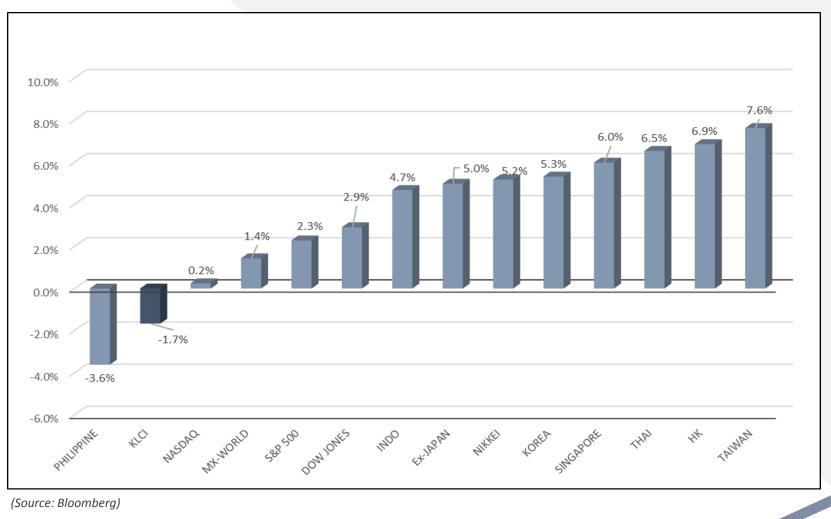


Exhibit 7 : Performance of Indices (Year-to-Date) @ 05.03.21

Disclaimer

This document is prepared for general circulation and for information purposes only and under no circumstances should it be considered or intended as an offer to sell or a solicitation of an offer to buy the securities referred to herein. Investors should note that values of such securities, if any, may fluctuate and that each security's price or value may rise or fall. Opinions or recommendations contained herein are in form of technical ratings and fundamental ratings. Fundamental ratings include various financial data from the income statement, balance sheet, and cash flow statement items such as sales, profit, all important ratios, cash flows, working capital, cash conversion cycle and etc. over the past quarters and years. Technical ratings may differ from fundamental ratings as technical valuations apply different methodologies and are purely based on price and volume-related information extracted from the relevant jurisdiction's stock exchange in the equity analysis. Accordingly, investors' returns may be less than the original sum invested. Past performance is not indicative of future performance. This document is not intended to provide personal investment advice and does not take into account the specific investment objectives, the financial situation and the particular needs of persons who may receive or read this document. Investors should therefore seek financial, legal and other advice regarding the appropriateness of investing in any securities or the investment strategies discussed or recommended in this document. The information contained herein has been obtained from sources believed to be reliable but such sources have not been independently verified by Apex Investment Services Berhad ("AISB") and consequently no representation is made as to the accuracy or completeness of this document by AISB and it should not be relied upon as such. Accordingly, AISB and its officers, directors, associates, connected parties and/or employees (collectively, "Representatives") shall not be liable for any direct, indirect or consequential losses or damages that may arise from the use or reliance of this document. Any information, opinions or recommendations contained herein are subject to change at any time, without prior notice. This document may contain forward-looking statements which are often but not always identified by the use of words such as "anticipate", "believe", "estimate", "intend", "plan", " expect", "forecast", "predict" and "project" and statements that an event or result "may", "will", "can", "should", "could " or "might" occur or be achieved and other similar expressions. Such forward-looking statements are based on assumptions made and information currently available to us and are subject to certain risks and uncertainties that could cause the actual results to differ materially from those expressed in any forward-looking statements. Readers are cautioned not to place undue relevance on these forwardlooking statements. AISB expressly disclaims any obligation to update or revise any such forward-looking statements to reflect new information, events or circumstances after the date of this publication or to reflect the occurrence of unanticipated events. AISB and its officers, directors and employees, including persons involved in the preparation or issuance of this document, may, to the extent permitted by law, from time to time participate or invest in financing transactions with the issuer(s) of the securities mentioned in this document, perform services for or solicit business from such issuers, and/or have a position or holding, or other material interest or effect transactions, in such securities or options thereon, or other investments related thereto. In addition, it may make markets in the securities mentioned in the material presented in this document. One or more directors, officers and/or employees of AISB may be a director of the issuers of the securities mentioned in this document to the extent permitted by law. This document is prepared for the use of AISB clients, consultants or Representatives and may not be reproduced, altered in any way, transmitted to, copied or distributed to any other party in whole or in part in any form or manner without the prior express written consent of AISB. AISB and its Representatives accepts no liability whatsoever for the actions of third parties in this respect. This document is not directed to or intended for distribution to or use by any person or entity who is a citizen or resident of or located in any locality, state, country or other jurisdiction where such distribution, publication, availability or use would be contrary to law or regulation. This document is for distribution only under such circumstances as may be permitted by applicable law. The securities described herein may not be eligible for sale in all jurisdictions or to certain categories of investors. Without prejudice to the foregoing, the reader is to note that additional disclaimers, warnings or qualifications may apply based on geographical location of the person or entity receiving this document.

This document has not been reviewed by the Securities Commission Malaysia ("SC"), Federation of Investment Managers Malaysia ("FIMM") and Employees Provident Fund ("EPF"). The SC, FIMM and EPF are not liable for this document and are not in any way associated with this document. The SC, FIMM and EPF are not responsible for the contents herein and do not make any representation on the accuracy or completeness of this document, either in whole or in part.